

TOWNHOMES

PREMIUM COLOUR GUIDE



A seamless colour selection experience.

The Nostra Homes team and I are dedicated to deliver a premium level of service at every step of your Nostra Homes journey, enhancing and maximising your home building experience.



Anthony Caruan

Nostra Homes

The Nostra difference.

Delivering architecturally inspired design and craftsmanship.



Architecturally designed homes



Dedicated Customer Service Officer



12 Months RACV Home Assist



25 Year Structural Guarantee



Bespoke colour schemes

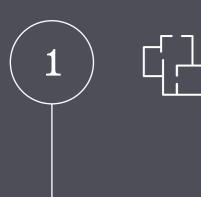


Trusted suppliers and construction method

ailt for living

NOTE All colours shown in this book are a guide only. Categories and colours are indicative and can be subject to change.

A seamless process.



Select design, colours and upgrades and pay your initial deposits

Pay your build deposit Pay your land deposit



Sign contracts and pay full deposits

Build contract: balance of 5% deposit Land contract: balance of 5% or 10% deposit (project specific)



Welcome to Nostra Homes

Nostra Homes Customer Care Manager will contact you and provide you with access to your personal 24/7 online portal, keeping you updated with your build progress at all times

Construction

Construction of your new build takes place, featuring quality inspections at each milestone

Completion & move in

25 Year Structural Guarantee RACV Home Assist FREE for 12 months



Guarantee	25 year structural guarantee
Construction	Dwelling constructed independently
Construction	Dwelling constructed independently
Connections	
Taps	Garden Tap
Stormwater	Stormwater drains
Sewer	Sewer drains
Utilities	Electricity, gas and water connections
Fibre Optic	Fibre Optic provisions (does not include installation of Hub or final connections)
Costs	All connections exclude consumer connection fees and utility account opening fees
Foundations	
Site Costs	Fixed site costs (Includes rock and retaining walls) Note: Retaining walls are included for structural requirements only. Any retaining wall requirements for landscaping are not included.
Slab	Engineered concrete slab
Framing	
Wall Frames	Stabilised pine or steel wall frames with lintels and beams
Ceiling	Engineered designed roof trusses
Ceilings	
Single Storey Double Storey	2740mm high ceilings 2590mm high ceilings to main living and 2440mm to other level
Plasterwork	Cove cornice to entire home
Windows	
Material	Aluminium windows
Locks	Keyed locks to all windows
Facade	
Facade	Facade as noted in approved architectural drawings
External Cladding	
Cladding	VBA compliant cladding
Roof	
Roof Materials	Metal sheet roofing or concrete roof tiles (floorplan specific)
	Coloured fascia, gutter, downpipes and cappings

Insulation	
Wrap	Sisalation wall wrap
External Walls	Wall batts to external walls
Ceiling Cavity	Insulation wool to ceiling cavity of living areas
Hot Water System	Solar hot water unit (note: when an estate requires recycled water connection, a gas continuous flow hot water unit will be supplied.) Subject to gas availability.
Garage	
Garage Door	Panel lift Garage door with 2 hand held and 1 wall mounted remote control
Staircase	
Stairs	MDF treads and risers with carpet (plan specific)
Doors/Furniture	
Entry	Solid core door with digital entrance lock
Internal	Flush panel doors with satin chrome passage handles and air cushioned door stops. Ensuite & laundry door is floorplan specific. (Refer to contract plans)
Robes	Chrome knob to robe cupboards
Skirting/ Architrave	es
Mouldings	67mm x 18mm Primed MDF skirting and architraves
Wet Area	Tiled Skirting 100mm to wet areas
Shelving	
Robes	x 1 melamine shelf with chrome hanging rai
Linen	x 3 melamine shelves
Pantry	x 4 melamine shelves
Electrical	
Safety Switches	Safety switches (residual current devices)
Smoke Detector(s)	Direct wired smoke detectors
nternal Light Points	LED downlights to home (as per plan)
External Lights	1 x Rear flood light
Exhaust Fans	Exhaust fans to areas with no openable window
Power Points	1 x Double powerpoint to each room (refer to Electrical Plans)
TV/Phone Point	1 x Television and phone point (refer to Electrical Plans)
Data Point	1 x Data point (refer to Electrical Plans)
	,

Heating/Cooling	
Heating Panels (Flat Roof)	ŀ
Ducted Heating (Pitched Roof)] } 1 !
Cooling System	F
Toilets	
Toilet Suite	I
Toilet Roll	-
Basin	1
Cabinetry Benchtops	
Basin/Tapware	1
Bath	I
Mirror	1
Shower Base	-
Shower Screen	
Shower Outlet	1
Towel Holder	
Handles	-
Australian Made Ki	tch
	2
Benchtops	
Benchtops Doors/Drawers	L

Mirror	Polished edge mirrors (size is width of vanities)
Shower Base	Tiled shower base
Shower Screen	Framed pivot door screen to all showers
Shower Outlet	Wall mounted shower on rail with chrom mixer
Towel Holder	Double towel rail holder or 2no. hooks (plan specific)
Handles	Finger pull cabinetry and doors to bathroom/ ensuite (where applicable)
Australian Made Kit	
Benchtops	20mm mineral surface benchtops
Benchtops	20mm mineral surface benchtops
Benchtops Doors/Drawers	20mm mineral surface benchtops Laminate panels and doors Overhead cupboards above kitchen
Benchtops Doors/Drawers Overhead Cupboards	20mm mineral surface benchtops Laminate panels and doors Overhead cupboards above kitchen including feature open shelf
Benchtops Doors/Drawers Overhead Cupboards Sink	20mm mineral surface benchtops Laminate panels and doors Overhead cupboards above kitchen including feature open shelf Stainless steel sink with chrome mixer Finger pull cabinetry and doors
Benchtops Doors/Drawers Overhead Cupboards Sink Handles	20mm mineral surface benchtops Laminate panels and doors Overhead cupboards above kitchen including feature open shelf Stainless steel sink with chrome mixer Finger pull cabinetry and doors
Benchtops Doors/Drawers Overhead Cupboards Sink Handles Appliances	20mm mineral surface benchtops Laminate panels and doors Overhead cupboards above kitchen including feature open shelf Stainless steel sink with chrome mixer Finger pull cabinetry and doors to kitchen (where applicable)
Benchtops Doors/Drawers Overhead Cupboards Sink Handles Appliances Oven	20mm mineral surface benchtops Laminate panels and doors Overhead cupboards above kitchen including feature open shelf Stainless steel sink with chrome mixer Finger pull cabinetry and doors to kitchen (where applicable)

Heating panels to all bedrooms and living

Reverse cycle split system to main living

Dual flush cisterns with Vitreous China pan

Wall mounted basin with mirror to powder room (plan specific)

20mm mineral surface benchtops

Vitreous china designer basins with

Freestanding bath with chrome outlet and tap set (floorplan specific)

Ducted heating with thermostat (number of points and unit size are

Note: Subject to gas availability. If no gas is available, heating panels

(unit size is plan specific)

floorplan specific)

will be provided.

Toilet roll holders

Laminate cabinets

chrome flick mixers

Laundry	
Trough	Freestanding laundry trough with cabinet and chrome mixer
Flooring	
Flooring	Timber laminate (please refer to standard floorplan for locations)
Floor Tiles	Ceramic floor tiles to bathroom, toilet, ensuite and laundry
Carpet	Carpet to remainder (refer to standard plans)
Wall Tiles	
Kitchen	Ceramic wall tiles to above kitchen benc including behind feature shelving
Shower	Ceramic wall tiles to shower walls
Bath	Ceramic wall tiles bath edge to floor and above bathtub
Paint	
Ceiling	Premium 2 coat ceiling paint system
Internal walls	Premium 3 coat wall paint system
Timberwork	High gloss enamel to all interior wood work and doors
Cladding	2 coats to all exterior claddings
External	
Driveway	Concrete driveway (as per plan)
Landscaping	Full front and rear landscaping with plants, pebbles and mulch
Fencing	Fixed fencing to all boundaries to

(All external works to builders discretion)

developers requirements (refer to plans)

Folding clothesline (plan specific)

Please note	Nostra Homes and Developments Pty Ltd standard specifications are subject to change without notice and we reserve the right to substitute any items with equivalent products at anytime. Please note that various items that may be displayed in our homes may not be included in our standard specifications. Where the estate or development has no gas
	supplied, electric will be provided at no cost.

Pre-formed letterbox

Letterbox

Clothesline

V2 02.10.2024

Inclusions.

Internal Inclusions

Mode Colour Scheme

Option 1. Mode



Timber Laminate Flooring
Light Timberlook



Carpet
Light Grey (100% Polyester)



Mineral Surface Benchtops
Kitchen, Bathroom, Ensuite
20mm Edge - Light Grey



Kitchen Overhead Cabinetry
Light Timberlook



Kitchen Base Cabinetry
Light Grey



Bathroom & Ensuite Base
Cabinetry
Light Timberlook



Walls Tiles

Kitchen - White (Refer to plan for sizing)



Wall Tiles

Laundry - White (Refer to plan for sizing)



Wet Area Floor & Wall Tiles

Medium Grey




Paint Colour

White



Bath Hob Medium Grey



Mode.

A light and soothing sanctuary.





Internal Inclusions

Luxe Colour Scheme

Option 2. Luxe



Timber Laminate Flooring

Dark Timberlook



Carpet

Medium/Dark Grey (100% Polyester)



Mineral Surface Benchtops

Kitchen, Bathroom, Ensuite 20mm Edge - White



Kitchen Overhead Cabinetry

Dark Timberlook



Kitchen Base Cabinetry

Light Grey




Bathroom & Ensuite Base Cabinetry

Dark Timberlook



Wall Tiles

Kitchen - White (Refer to plan for sizing)



Wall Tiles

Laundry - White (Refer to plan for sizing)



Wet Area Floor & Wall Tiles

Medium Grey



Paint Colour

White




Bath Hob

Medium Grey

Luxe.

A moody and dramatic space.







Upgrade Option (\$4,999 design option)

Option 3. Coastal



Timber Laminate Flooring

Dark Timberlook



Carpet

Light Grey (100% Polyester)



Mineral Surface Benchtops

Kitchen, Bathroom, Ensuite 20mm Edge - White



Wet Area Floor & Wall Tiles

Medium Grey

Kitchen, Bathroom, Ensuite

Dark Grey



Kitchen Overhead Cabinetry

Light Grey



Kitchen Wall Tiles

White



Laundry

White Satin Finish



Paint Colour

White



Blinds

Blockout - White




Cabinetry Handles

Cabinetry Doors & Drawers (Includes Overhead Cabinetry)



A calming retreat.









Artist Impression: Images used are for colour reference and material finish only, please refer to contract drawings. Items shown include upgrade options Note: Tapware, wall tiles, square set ceiling, mirror and blinds are upgrade items. Render based on an Inverloch design.

Standard Fittings & Fixtures.

01 02 03 04 05 06 09 07 08 10 12 13



Standard Kitchen Tapware Inclusions

Basin Mixer

01	Sink Mixer	Chrome	Gooseneck Mixe

02 Sink Chrome Double Bowl Sink with Side Drainer

Standard Bathroom, Ensuite, Powder-room Inclusions

04	Basin	White Round Above Counter basin (400mm)
05	Shower Outlet	Chrome Shower on Rail
06	Shower and Bath Mixer	Chrome Mixer
07	Bath Outlet	Chrome Wall Bath Outlet
08	Bath	White Acrylic Tub (1525mm)
09	Vanity (Powder)	White Wall Basin
10	Toilet Suite	White Close Coupled Toilet Suite
11	Towel Rail	Chrome 600mm Double Towel Rail
12	Toilet Roll Holder	Chrome Toilet Roll Holder
13	Robe Hook Round Plate	Chrome (if applicable)

Standard Laundry Inclusions

14	Laundry Mixer	Chrome Mixer
15	Laundry Trough	Freestanding

Standard Internal Inclusions

16	Digital Entrance Lock	Black
17	Internal Door Handle	Brushed Chrome
18	Robe/ Linen Handle	Brushed Chrome

Standard Appliance Inclusions

19	Rangehood	Stainless Steel Concealed Undermount Rangehood
20	Cooktop	Stainless Steel 600mm Gas Cooktop
21	Oven	Stainless Steel 600mm Built-in Oven
22	Dishwasher	Stainless Steel 600mm Underbench Dishwasher

Black Interior Upgrade Pack.

03

Standard Black Kitchen Tapware Inclusions

01 Sink Mixer Black Matte Gooseneck Mixer

Standard Black Bathroom, Ensuite, Powder-room Inclusions

02	Shower and Bath Mixer	Black Matte Vessel Mixer
03	Basin Mixer	Black Matte Mixer
04	Bath Outlet	Black Matte Wall Bath Outlet
05	Shower Outlet	Black Matte Shower on Rail
06	Framed Shower screen	Black Matte Framed Shower Scree
07	Toilet Roll Holder	Black Matte Toilet Roll Holder
80	Towel Rail	Black Matte 600mm Double
		Towel Rail

Standard Black Internal Inclusions

9	Internal Door Handle	Black Matte Handle
)	Robe Hook Round Plate	Black Matte (if applicable)
	Robe/Linen Door Handle	Black Matte Knob



Upgrade Options.



Upgrade Kitchen Tapware Options

01	Sink Mixer	Chrome/Black Flexible Hose
02	Sink Mixer	Matte Black Flexible Hose
03	Undermount Sink	Matte Black Double Bowl
04	Undermount Sink	Chrome Double Bowl

Upgrade Bathroom, Ensuite, Powder-room Options

05	Mirror	Pill shaped LED mirror
06	Cabinetry	Pill shaped Shaving Cabinet
07	Vanity (Powder)	White Wall Basin

Upgrade Appliance Options

08-10	Appliances	Matte Black Smeg Appliance

Upgrade Lighting

11	Kitchen Downlight	White Rou



Step 2. Upgrades

#	Item	Price (inc. Gst)	
	KITCHEN/BATHROOM/PDR UPGRADES		
1	Provide 40mm Mineral Surface edging to kitchen bench in lieu 20mm	\$920	0
2	Provide 40mm Mineral Surface edging to bathroom and ensuite in lieu 20mm	\$620	0
3	Provide mirrored splashback to kitchen	\$1,940	0
4	Provide overhead cupboard to kitchen in lieu of open shelf	\$960	0
5	Provide overhead cupboard to fridge space in lieu of open space	\$1,200	0
6	Provide stainless steel undermount sink	\$1,220	0
7	Provide black undermount sink	\$1,440	0
8	Provide Kitchen Mosaic tiled splashback	\$850	0
9	Provide 900mm Stainless steel appliances in lieu of standard	\$1,920	0
10	Provide 600mm Smeg appliances \$3,500 Provide 900mm Smeg appliances \$4,900 Size:	\$	0
11	Provide electric induction cooktop in lieu of ceramic cooktop Note: If gas isn't available no cost	\$740	0
12	Provide privacy snib to powder/bathroom/ensuite door handles	\$390	0
13	Provide soap niche (400mm x 400mm) to bathroom or ensuite \$600 each Qty: Location:	\$	0
14	Provide floor to ceiling tiles to bathroom (three walls as per floor tiles with a white tile feature wall to rear/mirror location - refer to bathroom upgrade image)	\$2,600	0
15	Provide floor to ceiling tiles to powder (three walls as per floor tiles with a white tile feature wall to toilet wall)	\$1,800	0
16	Provide floor to ceiling tiles to ensuite (three walls as per floor tiles with a white tile feature wall to rear/mirror location - refer to bathroom upgrade image)	\$2,600	0
17	Provide semi frameless shower screens throughout	\$980	0
18	Provide capped water point to kitchen fridge space	\$490	0
19	Black Interior Pack	\$2,700	0
20	Kitchen Vezz flexible hose sink mixer Chrome or black	\$425	0
21	LED pill shaped mirror with full tiling on wall of mirror only \$1,950 each Qty: Location:	\$	0
22	Pill shaped shaving cabinet with 1 row of tiles \$840 each Qty: Location:	\$	0
23	Black Smeg appliance package (includes dishwasher) Note: Item 9 must be selected	\$1,790	0
	INTERNAL UPGRADES		
24	Provide sliding flush panel robe door to bedroom in lieu of standard hinged to bedroom robe \$660 each Qty: Location:	\$	0
25	Provide framed mirrored sliding robe door in lieu of standard hinged to bedroom robe \$990 each Qty: Location:	\$	0
26	Provide fibre glass mesh flydoor to rear sliding door \$590 each Qty:	\$	0
27	Provide KDHW timber staircase in lieu of standard (clear finish only) - floorplan specific	\$5,600	0
28	Provide laminate benchtop and cupboard to laundry	\$1,120	0
29	Provide tiles to living areas in lieu of timber laminate	\$1,800	0
30	Provide tiles/floorboards to living area in lieu of carpet (plan specific refer to plan)	\$950	0
31	Provide upgrade carpet (Dark Grey - 100% Nylon) with 10mm carpet underlay	\$3,470	0
32	Provide Belray suntube (500mm diameter) to first floor bathroom/ensuite \$1520 each Qty: Location:	\$	0
33	Provide hinged door to master bedroom robe (plan specific) \$590 Qty: Location:	\$	0
34	Provide square set cornices to ground floor only	\$2,200	0

ds & Flyscreens to all openable windows Note: Blinds to sliding door only. Excludes entry door. 13.99 sq and under 14 sq and above Corner allotment Note: additional upgrade for corner lot ride manual sectional door to rear of garage (floorplan specific) stal interior design scheme ride Bedroom 4 Ensuite floorplan option (floorplan specific) CTRICAL UPGRADES ride a 32amp circuit to garage for future electric car charging point installation (Includes 3 Phase er upgrade and 8mm core cable) ride alarm system (back to base system with 3 detectors) ride light/fan/heater combo in lieu of exhaust fan to bathroom and ensuite	\$2,900 \$3,900 \$800 \$3,400 \$4,999 \$5,950 \$2,700	0 0 0 0 0
Corner allotment Note: additional upgrade for corner lot ride manual sectional door to rear of garage (floorplan specific) stal interior design scheme ride Bedroom 4 Ensuite floorplan option (floorplan specific) CTRICAL UPGRADES ride a 32amp circuit to garage for future electric car charging point installation (Includes 3 Phase er upgrade and 8mm core cable) ride alarm system (back to base system with 3 detectors)	\$3,900 \$800 \$3,400 \$4,999 \$5,950	0 0 0
Corner allotment Note: additional upgrade for corner lot ide manual sectional door to rear of garage (floorplan specific) stal interior design scheme ide Bedroom 4 Ensuite floorplan option (floorplan specific) CTRICAL UPGRADES ide a 32amp circuit to garage for future electric car charging point installation (Includes 3 Phase er upgrade and 8mm core cable) ide alarm system (back to base system with 3 detectors)	\$800 \$3,400 \$4,999 \$5,950 \$2,700	0
ide manual sectional door to rear of garage (floorplan specific) stal interior design scheme ide Bedroom 4 Ensuite floorplan option (floorplan specific) CTRICAL UPGRADES ide a 32amp circuit to garage for future electric car charging point installation (Includes 3 Phase er upgrade and 8mm core cable) ide alarm system (back to base system with 3 detectors)	\$3,400 \$4,999 \$5,950 \$2,700	0
stal interior design scheme ide Bedroom 4 Ensuite floorplan option (floorplan specific) CTRICAL UPGRADES ide a 32amp circuit to garage for future electric car charging point installation (Includes 3 Phase er upgrade and 8mm core cable) ide alarm system (back to base system with 3 detectors)	\$4,999 \$5,950 \$2,700	0
cide Bedroom 4 Ensuite floorplan option (floorplan specific) CTRICAL UPGRADES cide a 32amp circuit to garage for future electric car charging point installation (Includes 3 Phase er upgrade and 8mm core cable) cide alarm system (back to base system with 3 detectors)	\$5,950 \$2,700	0
ctrical upgrades ide a 32amp circuit to garage for future electric car charging point installation (Includes 3 Phase er upgrade and 8mm core cable) ide alarm system (back to base system with 3 detectors)	\$2,700	
ride a 32amp circuit to garage for future electric car charging point installation (Includes 3 Phase er upgrade and 8mm core cable) ride alarm system (back to base system with 3 detectors)		0
er upgrade and 8mm core cable) ide alarm system (back to base system with 3 detectors)		0
	¢1.400	
ide light/fan/heater combo in lieu of exhaust fan to bathroom and ensuite	Φ1,400	0
	\$480	0
ide LED strip light to kitchen (under rangehood and cabinet)	\$590	0
ride electrical package to home including: 10 pack of additional double erpoints to home (locations at as per GPO upgrade standard plan), TV point naster bedroom and second living (floorplan specific), 1 additional data point, ditional phone point (locations as per data upgrade standard plan)	\$1,420	0
ide surface mounted feature lights above island bench (x3)	\$675	0
ide Excel Life light switch range throughout dwelling in lieu of standard White or black	\$660	0
ide ceiling fan with light in lieu of downlights to bedroom \$700 each Qty:	\$	0
ride 2.5kW split system in lieu of standard electric panel sing Note: the condensers to be located externally to the ground floor in builders preferred location 800 each Qty: Location:	\$	0
ide an upgrade to a multi head condenser in lieu of standard (condenser per split system): ti head unit for 2 split systems (1 upgraded unit required)	\$2,800	0
multi head unit for 3 split systems (2 upgraded units required)	\$500	0
multi head unit for 4 split systems (3 upgraded units required)	No cost	0
multi head unit for 5 split systems (includes unit upgrade due to number of split systems - 4 upgraded units required)	\$700	0
ride evaporative cooling to home (Applicable to pitched roof designs only Size, No. of points and ets floorplan specific - to first floor of double storeys only)	\$5,600	0
AL	\$	
	aster bedroom and second living (floorplan specific), 1 additional data point, ditional phone point (locations as per data upgrade standard plan) de surface mounted feature lights above island bench (x3) de Excel Life light switch range throughout dwelling in lieu of standard White or black de ceiling fan with light in lieu of downlights to bedroom \$700 each Qty: de 2.5kW split system in lieu of standard electric panel ing Note: the condensers to be located externally to the ground floor in builders preferred location 800 each Qty: Location: de an upgrade to a multi head condenser in lieu of standard (condenser per split system): in head unit for 2 split systems (1 upgraded unit required) multi head unit for 3 split systems (2 upgraded units required) multi head unit for 4 split systems (3 upgraded units required) multi head unit for 5 split systems (includes unit upgrade due to number of split systems - 4 upgraded units required) de evaporative cooling to home (Applicable to pitched roof designs only Size, No. of points and ets floorplan specific - to first floor of double storeys only)	aster bedroom and second living (floorplan specific), 1 additional data point, ditional phone point (locations as per data upgrade standard plan) de surface mounted feature lights above island bench (x3) de Excel Life light switch range throughout dwelling in lieu of standard White or black de ceiling fan with light in lieu of downlights to bedroom \$700 each Qty: de 2.5kW split system in lieu of standard electric panel ing Note: the condensers to be located externally to the ground floor in builders preferred location de an upgrade to a multi head condenser in lieu of standard (condenser per split system): in head unit for 2 split systems (1 upgraded unit required) multi head unit for 3 split systems (2 upgraded units required) which is split systems (3 upgraded units required) No cost multi head unit for 5 split systems (includes unit upgrade due to spunder of split systems - 4 upgraded units required) de evaporative cooling to home (Applicable to pitched roof designs only Size, No. of points and ets floorplan specific - to first floor of double storeys only)

1	Mode		
2	Luxe		STEP. ONE
3	Coastal (Upgrade)		
Total value of u	ipgrade selection	_	STEP. TWO
Sales Consultant		_	
Customer name		_	S
Property address		_	STEP. THREE
Customer signature		_	REE
Date		_	



Architectural designs, built with purpose.