

TOWNHOMES

PREMIUM COLOUR GUIDE

V.1 | 12.02.24

A seamless colour selection experience.

The Nostra Homes team and I are dedicated to deliver a premium level of service at every step of your Nostra Homes journey, enhancing and maximising your home building experience.



Anthony Carvana Founder

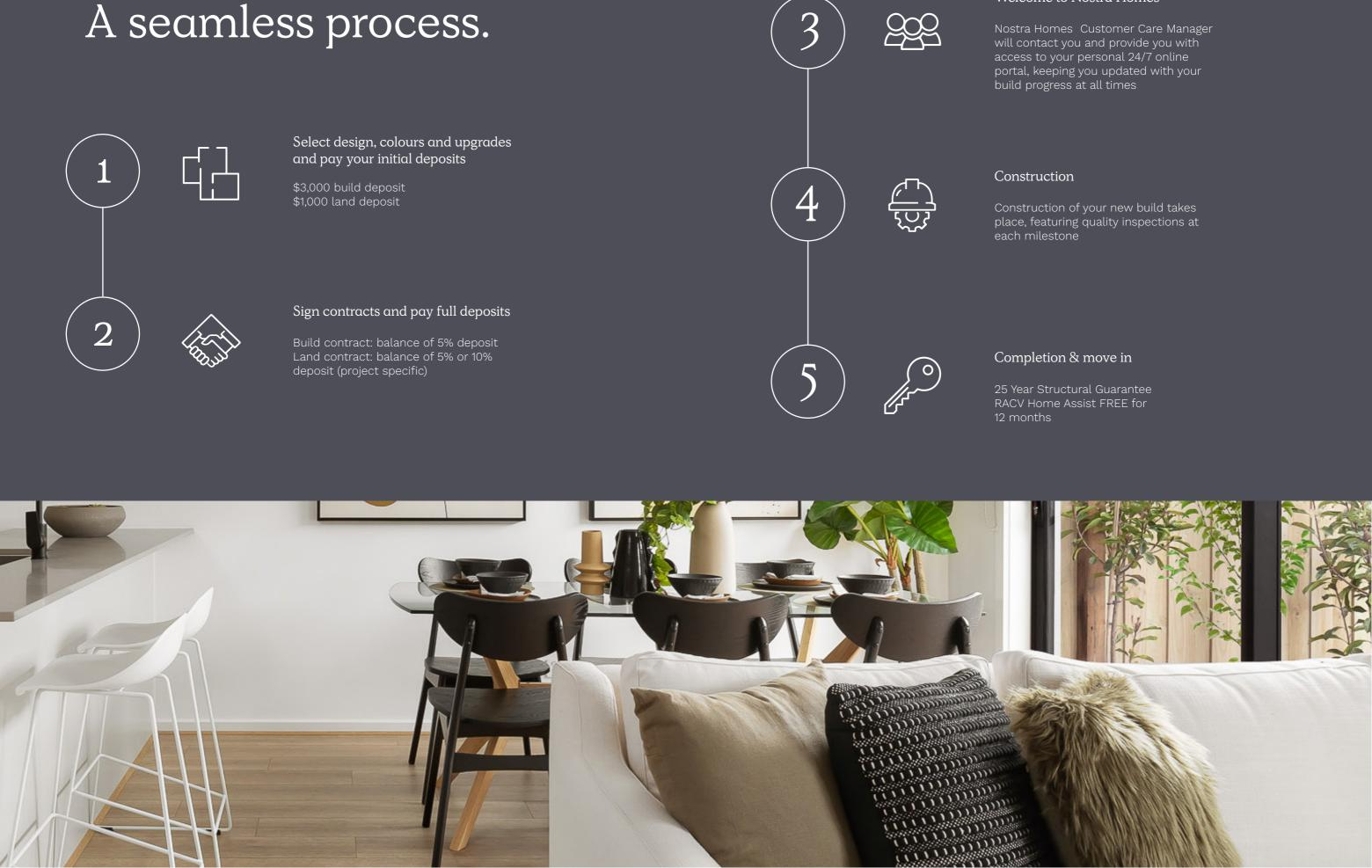
The Nostra difference.

Delivering architecturally inspired design and craftsmanship.



NOTE All colours shown in this book are a guide only. Categories and colours are indicative and can be subject to change.

Built for living.



Welcome to Nostra Homes

Guarantee	25 year structural guarantee	
Construction	Dwelling constructed independently	
Connections		
Taps	Garden Tap	
Stormwater	Stormwater drains	
Sewer	Sewer drains	
Utilities	Electricity, gas and water connections	
Fibre Optic	Fibre Optic provisions (does not include installation of Hub or final connections)	
Costs	All connections exclude consumer connection fees and utility account opening fees	
Foundations		
Site Costs	Fixed site costs (Includes rock and retaining walls) Note: Retaining walls are included for structural requirements only Any retaining wall requirements for landscaping are not included.	
Slab	Engineered concrete slab	
-		
Framing		
Wall Frames	Stabilised pine or steel wall frames with lintels and beams	
Ceiling	Engineered designed roof trusses	
	5	
Ceilings		
Ceilings Single Storey	2700mm high ceilings 2590mm high ceilings to ground floor and 2400mm to upper levels	
Ceilings Single Storey Double Storey	2700mm high ceilings 2590mm high ceilings to ground floor	
Ceilings Single Storey Double Storey Plasterwork	2700mm high ceilings 2590mm high ceilings to ground floor and 2400mm to upper levels	
Ceilings Single Storey Double Storey Plasterwork Windows	2700mm high ceilings 2590mm high ceilings to ground floor and 2400mm to upper levels Cove cornice to entire home	
Ceilings Single Storey Double Storey Plasterwork Windows Material	2700mm high ceilings 2590mm high ceilings to ground floor and 2400mm to upper levels Cove cornice to entire home Aluminium windows	
Ceilings Single Storey Double Storey Plasterwork Windows Material	2700mm high ceilings 2590mm high ceilings to ground floor and 2400mm to upper levels Cove cornice to entire home	
Ceilings Single Storey Double Storey Plasterwork Windows Material Locks	2700mm high ceilings 2590mm high ceilings to ground floor and 2400mm to upper levels Cove cornice to entire home Aluminium windows	
Ceilings Single Storey Double Storey Plasterwork Windows Material Locks	2700mm high ceilings 2590mm high ceilings to ground floor and 2400mm to upper levels Cove cornice to entire home Aluminium windows Keyed locks to all windows	
Ceilings Single Storey Double Storey Plasterwork Windows Material Locks	2700mm high ceilings 2590mm high ceilings to ground floor and 2400mm to upper levels Cove cornice to entire home Aluminium windows Keyed locks to all windows Facade as noted in approved architectura	
Ceilings Single Storey Double Storey Plasterwork Windows Material Locks Facade Facade	2700mm high ceilings 2590mm high ceilings to ground floor and 2400mm to upper levels Cove cornice to entire home Aluminium windows Keyed locks to all windows Facade as noted in approved architectura	
	2700mm high ceilings 2590mm high ceilings to ground floor and 2400mm to upper levels Cove cornice to entire home Aluminium windows Keyed locks to all windows Facade as noted in approved architectura	
Ceilings Single Storey Double Storey Plasterwork Windows Material Locks Facade Facade External Cladding	2700mm high ceilings 2590mm high ceilings to ground floor and 2400mm to upper levels Cove cornice to entire home Aluminium windows Keyed locks to all windows Facade as noted in approved architectura drawings	
Ceilings Single Storey Double Storey Plasterwork Windows Material Locks Facade Facade External Cladding	2700mm high ceilings 2590mm high ceilings to ground floor and 2400mm to upper levels Cove cornice to entire home Aluminium windows Keyed locks to all windows Facade as noted in approved architectura drawings	
Ceilings Single Storey Double Storey Plasterwork Windows Material Locks Facade External Cladding Cladding	2700mm high ceilings 2590mm high ceilings to ground floor and 2400mm to upper levels Cove cornice to entire home Aluminium windows Keyed locks to all windows Facade as noted in approved architectura drawings	
Ceilings Single Storey Double Storey Plasterwork Windows Material Locks Facade Facade External Cladding	2700mm high ceilings 2590mm high ceilings to ground floor and 2400mm to upper levels Cove cornice to entire home Aluminium windows Keyed locks to all windows Facade as noted in approved architectura drawings	

Insulation / 6 Star

Insulation/ 6 Star		
Wrap	Sisalation wall wrap	
External Walls	Wall batts to external walls	
Ceiling Cavity	Insulation wool to ceiling cavity of living areas	
Gas Hot Water System	Gas solar hot water unit (note: when an estate requires recycled water connection a gas continuous flow hot water unit will be supplied	
Carport		
Carport	Manual roller shutter	
Staircase		
Stairs	MDF treads and risers with carpet (plan specific)	
Doors/Furniture		
Entry	Solid core door with digital entrance lock	
Internal	Flush panel doors with satin chrome passage handles and air cushioned door stops	
Robes	Chrome knob to robe cupboards	
Skirting/ Architraves	67mm x 18mm Primed MDF skirting and architraves	
Wet Area	Tiled Skirting 100mm to wet areas	
Shelving		
Robes	x 1 melamine shelf with chrome hanging ra	
Linen	x 3 melamine shelves	
Pantry	x 4 melamine shelves	
Electrical		
Safety Switches	Safety switches (residual current devices)	
Smoke Detector(s)	Direct wired smoke detectors	
Internal Light Points	LED downlights to home (as per plan)	
External Lights	1 x Rear flood light	
Exhaust Fans	Exhaust fans to areas with no openable window	
Power Points	1 x Double powerpoint to each room (refer to Electrical Plans)	
	(refer to Electrical Plans)	
TV/Phone Point	(refer to Electrical Plans) 1 x Television and phone point (refer to Electrical Plans)	

Heating

Heating Panels (Flat Roof)	Heating panels to all bedrooms and living
Ducted Heating (Pitched Roof)	Gas ducted heating with thermostat (number of points and unit size are floorplan specific) Note: Subject to gas availability. If no gas is available, heating panels will be provided.

Dual flush cisterns with Vitreous China pan	
Toilet roll holders	
Provide wall mounted basin with mirror to powder room (plan specific)	

Bathroom and Ensuite		
Cabinetry	Laminate cabinets	
Benchtops	20mm edging to stone benchtops	
Basin/Tapware	Vitreous china designer basins with chrome flick mixers	
Bath	White acrylic bath with chrome outlet and tap set (floorplan specific)	
Mirror	Polished edge mirrors (size is width of vanities)	
Shower Base	Pre-formed shower base to all showers (refer to plans for size)	
Shower Screen	Framed pivot door screen to all showers	
Shower Outlet	Wall mounted shower on rail with chrome mixer	
Towel Holder	Double towel rail holder	
Handles	Designer pull handles (where applicable)	

Australian Made Kitchen

Benchtops	20mm edging to stone benchtops	
Doors/Drawers	Laminate panels and doors	
Overhead Cupboards	Overhead cupboards above kitchen including feature open shelves	
Shelving	Feature shelves above bench	
Sink	Stainless steel sink with chrome mixer	
Handles	Designer pull handles (where applicable)	

Appliances

Oven	Bellissimo 600mm built-in oven
Cooktop	Bellissimo 600mm gas cooktop
Rangehood	Bellissimo undermount rangehood
Dishwasher	600mm stainless steel dishwasher

Laundry

Calain at my and	
Cabinetry and	Stainless steel tub with cabinet
Sink	and chrome mixer

Flooring	
Flooring	Ceramic floor tiles or timber laminate (please refer to standard floorplan for locations)
Floor Tiles	Ceramic floor tiles to bathroom, toilet, ensuite and laundry
Carpet	Carpet to remainder (refer to standard plans)

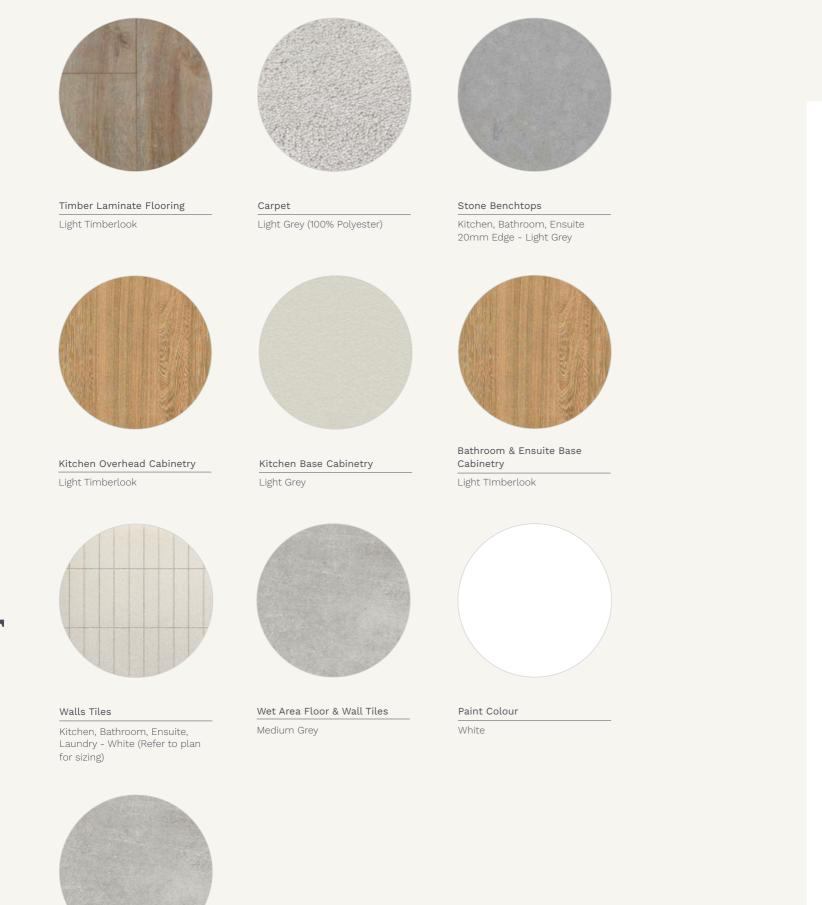
Wall Tiles		
Kitchen	Ceramic wall tiles to above kitchen bench including behind feature shelving	
Shower	Ceramic wall tiles to shower walls	
Bath	Ceramic wall tiles bath edge to floor and above bathtub	
Paint		
Ceiling	Premium 2 coat wall & 2 coat ceiling paint system	
Timberwork	High gloss enamel to all interior wood work and doors	
Cladding	2 coats to all exterior claddings	
External		
Driveway	Concrete driveway (as per plan)	
Landscaping	Full front and rear landscaping with plants, pebbles and mulch	
Fencing	Fixed fencing to all boundaries to developers requirements (refer to plans)	
Letterbox	Pre-formed letterbox	
Clothesline	Folding clothesline	

(All external works to builders discretion)

 Please note
 Nostra Homes and Developments Pty Ltd standard specifications are subject to change without notice and we reserve the right to substitute any items with equivalent products at anytime. Please note that various items that may be displayed in our homes may not be included in our standard specifications.

 Where no recycled water is available in an estate, purchasers will be provided with an all electric home with no gas appliances. This includes an electric coxtop and no provision for gas connection.

Inclusions.



Option 1. Mode

Medium Grey

Bath Hob

Mode.

A light and soothing sanctuary.





Kitchen & Dining featuring the timber look laminate flooring option.



Option 1. Mode

Designer Basins & Tapware

Full Floating Laminate Cabinets

20mm Stone Benchtop

Charles and the second s

-

0



Option 2. Luxe



Kitchen, Bathroom, Ensuite, Laundry - White (Refer to plan for sizing)



Bath Hob

Medium Grey



Stone Benchtops


Kitchen, Bathroom, Ensuite 20mm Edge - White



Bathroom & Ensuite Base Cabinetry Dark Timberlook



Paint Colour White





Luxe.

A moody and dramatic space.



Option 2. Luxe 🗢

Lofty High Ceilings






Option 3. Coastal



Dark Timberlook



Carpet Light Grey (100% Polyester)



Wet Area Floor & Wall Tiles



Kitchen Wall Tiles White

Medium Grey



Blinds Blockout - White

Kitchen, Bathroom, Ensuite & Laundry Base Cabinetry Dark Grey



Laundry White Satin Finish




Cabinetry Handles Cabinetry Doors & Drawers (Includes Overhead Cabinetry)



Stone Benchtops Kitchen, Bathroom, Ensuite 20mm Edge - White




Kitchen Overhead Cabinetry Light Grey



Paint Colour White



A calming retreat.



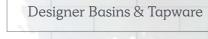
Option 3. Coastal 🛶





UPGRADE

Option 3. Coastal



Full Floating Laminate Cabinets

20mm Stone Benchtop

ence was some an and a second of the second of the


Artist Impression: Images used are for colour reference and material finish only, please refer to contract drawings. Items shown include upgrade options.


0



Standard Inclusions







Standard Kitchen Tapware Inclusions

Dishwasher

01	Sink Mixer	Chrome Gooseneck Mixer
02	Sink	Chrome Double Bowl Sink with S

Standard Bathroom, Ensuite, Powder-room Inclusions

03	Basin Mixer	Chrome Vessel Mixer
04	Basin	White Round Above Counter bas
05	Shower Outlet	Chrome Shower on Rail
06	Shower and Bath Mixer	Chrome Mixer
07	Bath Outlet	Chrome Wall Bath Outlet
08	Bath	White Acrylic Tub (1525mm)
09	Shower Base	Preformed Shower Base
10	Vanity (Powder)	White Wall Basin
11	Toilet Suite	White Close Coupled Toilet Suite
12	Towel Rail	Chrome 600mm Double Towel R
13	Toilet Roll Holder	Chrome Toilet Roll Holder
14	Robe Hook Round Plate	Chrome (if applicable)
Stand	lard Laundry Inclusions	
15	Laundry Mixer	Chrome Mixer
16	Laundry Trough	Stainless Steel Freestanding
Stand	lard Internal Inclusions	
17	Digital Entrance Lock	Black
18	Internal Door Handle	Brushed Chrome
19	Robe/ Linen Handle	Brushed Chrome
Stand	lard Appliance Inclusions	
21	Rangehood	Tecknika Concealed Undermoun
21	Cooktop	Bellissimo 600mm Gas Cooktop


Т	ecknika Concealed Undermour
E	Bellissimo 600mm Gas Cooktop
E	Bellissimo 600mm Built-in Over
S	Stainless Steel 600mm Underb

de Drainer

(400mm

: Rangehood

nch Dishwasher



Standard Black Kitchen Tapware Inclusions

01	Sink Mixer	Black Matte Gooseneck Mi
01	SILIK WILKEI	Black Malle GOUSETIECK MID

Standard Black Bathroom, Ensuite, Powder-room Inclusions

02	Shower and Bath Mixer	Black Matte Vessel Mixer
03	Basin Mixer	Black Matte Mixer
04	Bath Outlet	Black Matte Wall Bath Out
05	Shower Outlet	Black Matte Shower on Ra
06	Framed Shower screen	Black Matte Framed Show
07	Toilet Roll Holder	Black Matte Toilet Roll Hold
08	Towel Rail	Black Matte 600mm Doub
		Towel Rail

Standard Black Internal Inclusion

09	Internal Door Handle	Black Matte Handle
10	Robe Hook Round Plate	Black Matte (if applicable
11	Robe/Linen Door Handle	Black Matte Knob

er

et . er Screen ler le



Upgrade Options.



Upgrade Kitchen Tapware Options

01	Sink Mixer	Chrome/Black Vezz Flexible		
02	Sink Mixer	Matte Black Vezz Flexible H		
03	Undermount Sink	Matte Black Double Bowl		
04	Undermount Sink	Chrome Double Bowl		
Upgrade	Upgrade Bathroom, Ensuite, Powder-room Options			
05	Mirror	Pill shaped LED mirror		
06	Cabinetry	Pill shaped Shaving Cabine		
07	Vanity (Powder)	White Wall Basin		
Upgrade	e Appliance Options			
08-10	Appliances	Matte Black Smeg Appliand		
I I a much al a				

Upgrade Lighting

11Kitchen PendentUpor 3

e Hose Iose

t



Step 2. Upgrades

#	Item	Price (inc. Gst)	
	KITCHEN/BATHROOM/PDR UPGRADES		
1	Provide 40mm edging stone to kitchen bench in lieu 20mm	\$920	0
2	Provide 40mm edging stone to bathroom and ensuite in lieu 20mm	\$620	0
3	Provide mirrored splashback to kitchen	\$1,940	0
4	Provide overhead cupboard to kitchen in lieu of open shelf	\$960	0
5	Provide overhead cupboard to fridge space with wine rack in lieu of open space	\$1,200	0
6	Provide stainless steel undermount sink	\$1,220	0
7	Provide black undermount sink	\$1,440	0
8	Provide Kitchen Mosaic tiled splashback	\$850	0
9	Provide 900mm Bellissimo appliances in lieu of standard	\$1,920	0
10	Provide 600mm Smeg appliances \$3,500 Provide 900mm Smeg appliances \$4,900 Size:	\$	0
11	Provide electric induction cooktop in lieu of ceramic cooktop Note: If gas isn't available	\$740	0
12	Provide finger pull cabinetry and doors to kitchen and bathroom/ ensuite	\$740	0
13	Provide privacy snib to powder/bathroom/ensuite door handles	\$390	0
14	Provide soap niche (400mm x 400mm) to bathroom or ensuite \$600 each Qty : Location:	\$	0
15	Provide floor to ceiling tiles to bathroom (three walls as per floor tiles with a white tile feature wall to rear/mirror location - refer to bathroom upgrade image)	\$2,600	0
16	Provide floor to ceiling tiles to powder (three walls as per floor tiles with a white tile feature wall to toilet wall)	\$1,800	0
17	Provide floor to ceiling tiles to ensuite (three walls as per floor tiles with a white tile feature wall to rear/mirror location - refer to bathroom upgrade image)	\$2,600	0
18	Provide tiled shower bases to all showers	\$1,900	0
19	Provide semi frameless shower screens throughout	\$980	0
20	Provide freestanding bathtub to bathroom in lieu of standard	\$2,400	0
21	Provide capped water point to kitchen fridge space	\$490	0
22	Black Interior Pack	\$2,700	0
23	Kitchen Vezz flexible hose sink mixer Chrome or black	\$425	0
24	LED pill shaped mirror with full tiling on wall of mirror only \$1,950 each Qty : Location:	\$	0
25	Pill shaped shaving cabinet with 1 row of tiles \$840 each Qty: Location:	\$	0
26	Black Smeg appliance package (includes dishwasher) Note: Item 8 must be selected	\$1,790	0
27	Coastal interior design scheme	\$6,999	0
	INTERNAL UPGRADES		
28	Provide sliding flush panel robe doors to bedrooms in lieu of standard hinged to all bedroom robes Bedroom 2 & 3 - \$900 Bedroom 2, 3 & 4 - \$1300	\$	0
29	Provide framed mirrored sliding robe doorsin lieu of standard hinged to all bedroom robes Bedroom 2 & 3 - \$1,600 Bedroom 2, 3 & 4 - \$2,400	\$	0
30	Provide mesh flydoor to rear sliding door \$590 each Qty :	\$	0
31	Provide KDHW timber staircase in lieu of standard (clear finish only) - floorplan specific	\$5,600	0
32	Provide laminate benchtop and cupboard to laundry	\$1,120	0
33	Provide tiles to living areas in lieu of timber laminate	\$1,800	0
34	Provide tiles/floorboards to living area in lieu of carpet (plan specific refer to plan)	\$950	0
35	Provide upgrade carpet (Dark Grey - 100% Nylon) with 10mm carpet underlay	\$3,470	0
36	Provide Belray suntube (500mm diameter) to bathroom/ensuite \$1520 each Qty: Location:	\$	0
37	Provide hinged door to master bedroom robe or ensuite (plan specific) \$590 Qty: Location:	\$	0
38	Provide square set cornices to ground floor only	\$2,200	0

39	Provide square set cornices to first floor only
40	Provide blinds and flyscreens throughout
41	Provide blind to sliding door \$410 each Qty: Location:
	ELECTRICAL UPGRADES
42	Provide a 32amp circuit to garage for future electric car charg power upgrade and 8mm core cable)
43	Provide split system to living area
44	Provide alarm system (back to base system with 3 detectors)
45	Provide light/fan/heater combo in lieu of exhaust fan to bathr
46	Provide LED strip light to kitchen (under rangehood and shelv
47	Provide electrical package to home including: 10 pack of addit powerpoints to home (locations at as per GPO upgrade stand to master bedroom and second living (floorplan specific), 1 ac 1 additional phone point (locations as per data upgrade stand
48	Provide feature pendent to kitchen (UPOR 3)
49	Provide Excel Life light switch range throughout dwelling in lie
50	Provide ceiling fan with light in lieu of downlight to bedroom
51	Provide 2.5kW split system to bedroom in lieu of standard ele heating Note: the condensers to be located externally to the \$2,800 each Qty :
52	Provide an upgrade to a multi head condenser in lieu of stand multi head unit for 2 split sytems (1 upgraded unit required)
	multi head unit for 3 split sytems (2 upgraded units requi
	multi head unit for 4 split sytems (3 upgraded units requi
	multi head unit for 5 split sytems (includes unit upgrade number of split systems - 4 upgraded units required)
53	Provide evaporative cooling to home (Applicable to pitched ro outlets floorplan specific - to first floor of double storeys only
	TOTAL

Client Signature	Date
Client Signature	Date

	\$2,620	0
	\$4,900	0
	\$	0
ging point installation (Includes 3 Phase	\$2,700	0
	\$3,750	0
3)	\$1,480	0
room and ensuite	\$480	0
ving)	\$590	0
itional double dard plan), TV point ıdditional data point, dard plan)	\$1,420	0
	\$450	0
ieu of standard White or black	\$660	0
\$700 each Qty:	\$	0
ectric panel ground floor in builders preferred location		0
dard (condenser per split system):	\$2,800	0
lired)	\$3,800	0
uired)	\$4,400	0
due to	\$6,700	0
oof designs only Size, No. of points and ly)	\$5,600	0
	\$	

1	Mode	\bigcirc		
2	Luxe	\bigcirc		STEP. ONE
3	Coastal (Upgrade)	\bigcirc		
Total value of u	pgrade selection _		_	STEP. TWO
Sales Consultant				
Customer name				Ś
Property address				STEP. THREE
Customer signature				REE
Date			_	



Architectural designs, built with purpose.

Disclaimer The information contained in this booklet to be used as a guide only. The booklet was completed prior to the engineering and construction of the particular home designs therefore design, engineering, dimensions, fittings and specifications are subject to change and will be specified in the final purchase and/or construction contract. The booklet includes features not supplied by Nostra Homes including without limitation landscaping, concrete driveways, fencing, water features and furniture. This booklet does not constitute part of an offer or contract. Prospective purchasers should rely on their own enquiries, legal advice and the contract of sale. Please contact our office if you have any questions regarding the property. © Nostra Homes and Developments.