

TOWNHOMES

COMO COLOUR GUIDE

A seamless colour selection experience.

The Nostra team and I are dedicated to deliver a premium level of service at every step of your Nostra journey, enhancing and maximising your home building experience.



Anthony Caruan

Nostra

The Nostra difference.

Delivering architecturally inspired design and craftsmanship.



Architecturally designed homes



Dedicated Customer Service Officer



12 Months RACV Home Assist



25 Year Structural Guarantee



Bespoke colour schemes

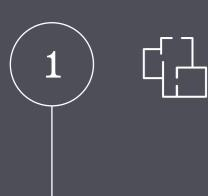


Trusted suppliers and construction method

ilt for living.

 $\mbox{{\tt NOTE}}$ All colours shown in this book are a guide only. Categories and colours are indicative and can be subject to change.

A seamless process.



Select design, colours and upgrades and pay your initial deposits

\$3,000 build deposit \$1,000 land deposit



Sign contracts and pay full deposits

Build contract: balance of 5% deposit Land contract: balance of 5% or 10% deposit (project specific)



Welcome to Nostra

Nostra Customer Care Manager will contact you and provide you with access to your personal 24/7 online portal, keeping you updated with your build progress at all times

Construction

Construction of your new build takes place, featuring quality inspections at each milestone

Completion & move in

25 Year Structural Guarantee RACV Home Assist FREE for 12 months



Guarantee	25 year structural guarantee	
Construction	Dwelling constructed independently	
Connections		
Taps	Garden Tap	
Stormwater	Stormwater drains	
Sewer	Sewer drains	
Utilities	Electricity, gas and water connections	
Fibre Optic	Fibre Optic provisions (does not include installation of Hub or final connections)	
Costs	All connections exclude consumer connection fees and utility account opening fees	
Foundations		
Site Costs	Fixed site costs (Includes rock and retaining walls) Note: Retaining walls are included for structural requirements onl Any retaining wall requirements for landscaping are not included.	
Slab	Engineered concrete slab	
Framing		
Wall Frames	Stabilised pine or steel wall frames with lintels and beams	
Ceiling	Engineered designed roof trusses	
Ceilings		
Double Storey	2590mm high ceilings to ground floor and 2440mm to upper levels	
Plasterwork	Cove cornice to entire home	
Windows		
Material	Aluminium windows	
Locks	Keyed locks to all windows	
Facade		
Facade	Facade as noted in approved architectur drawings	
External Cladding		
	VRA compliant cladding	
Cladding	VBA compliant cladding	
Roof Plumbing/ Tiles		
Roof Pitch Materials	Concrete roof tiles. Note: Certain designs are metal flat deck specific	

insulation/ 6 Star	
Wrap	Sisalation wall wrap
External Walls Ceiling Cavity	Wall batts to external walls Insulation wool to ceiling cavity of living
Ceiting Cavity	areas
Electric Heat Pump	Electric heat pump (note: when an estate requires recycled water connection a gas continuous flow hot water unit will be supplied
Staircase	
Stairs	MDF treads and risers with carpet (plan specific)
Doors/Furniture	
Laneway Entry	Entry door with 2 hand held remotes
Entry	Solid core door with satin chrome lock
Internal	Flush panel doors with satin chrome passage handles and air cushioned door stops
Robes	Chrome knob to robe cupboards
Skirting/ Architraves	
Mouldings Wet Area	67mm x 18mm Primed MDF skirting and architraves Tiled Skirting 100mm to wet areas
Mouldings	67mm x 18mm Primed MDF skirting and architraves
Mouldings Wet Area	67mm x 18mm Primed MDF skirting and architraves
Mouldings Wet Area Shelving	67mm x 18mm Primed MDF skirting and architraves Tiled Skirting 100mm to wet areas
Mouldings Wet Area Shelving Robes	67mm x 18mm Primed MDF skirting and architraves Tiled Skirting 100mm to wet areas x 1 melamine shelf with chrome hanging re
Mouldings Wet Area Shelving Robes Linen Pantry	67mm x 18mm Primed MDF skirting and architraves Tiled Skirting 100mm to wet areas x 1 melamine shelf with chrome hanging rax 3 melamine shelves
Mouldings Wet Area Shelving Robes Linen Pantry Electrical	67mm x 18mm Primed MDF skirting and architraves Tiled Skirting 100mm to wet areas x 1 melamine shelf with chrome hanging rax 3 melamine shelves
Mouldings Wet Area Shelving Robes Linen	67mm x 18mm Primed MDF skirting and architraves Tiled Skirting 100mm to wet areas x 1 melamine shelf with chrome hanging rax 3 melamine shelves x 4 melamine shelves Safety switches (residual current devices) Direct wired smoke detectors
Mouldings Wet Area Shelving Robes Linen Pantry Electrical Safety Switches Smoke Detector(s)	67mm x 18mm Primed MDF skirting and architraves Tiled Skirting 100mm to wet areas x 1 melamine shelf with chrome hanging rax 3 melamine shelves x 4 melamine shelves Safety switches (residual current devices)
Mouldings Wet Area Shelving Robes Linen Pantry Electrical Safety Switches	67mm x 18mm Primed MDF skirting and architraves Tiled Skirting 100mm to wet areas x 1 melamine shelf with chrome hanging rax 3 melamine shelves x 4 melamine shelves Safety switches (residual current devices) Direct wired smoke detectors LED downlights to home (as per plan) 1 x Rear flood light
Mouldings Wet Area Shelving Robes Linen Pantry Electrical Safety Switches Smoke Detector(s) Internal Light Points	67mm x 18mm Primed MDF skirting and architraves Tiled Skirting 100mm to wet areas x 1 melamine shelf with chrome hanging rax 3 melamine shelves x 4 melamine shelves Safety switches (residual current devices) Direct wired smoke detectors LED downlights to home (as per plan)
Mouldings Wet Area Shelving Robes Linen Pantry Electrical Safety Switches Smoke Detector(s) Internal Light Points External Lights	67mm x 18mm Primed MDF skirting and architraves Tiled Skirting 100mm to wet areas x 1 melamine shelf with chrome hanging rax 3 melamine shelves x 4 melamine shelves Safety switches (residual current devices) Direct wired smoke detectors LED downlights to home (as per plan) 1 x Rear flood light Exhaust fans to areas with no openable
Mouldings Wet Area Shelving Robes Linen Pantry Electrical Safety Switches Smoke Detector(s) Internal Light Points External Lights Exhaust Fans	67mm x 18mm Primed MDF skirting and architraves Tiled Skirting 100mm to wet areas x 1 melamine shelf with chrome hanging rax 3 melamine shelves x 4 melamine shelves Safety switches (residual current devices) Direct wired smoke detectors LED downlights to home (as per plan) 1 x Rear flood light Exhaust fans to areas with no openable window 1 x Double powerpoint to each room
Mouldings Wet Area Shelving Robes Linen Pantry Electrical Safety Switches Smoke Detector(s) Internal Light Points External Lights Exhaust Fans Power Points TV/Phone Point	67mm x 18mm Primed MDF skirting and architraves Tiled Skirting 100mm to wet areas x 1 melamine shelf with chrome hanging rax 3 melamine shelves x 4 melamine shelves Safety switches (residual current devices) Direct wired smoke detectors LED downlights to home (as per plan) 1 x Rear flood light Exhaust fans to areas with no openable window 1 x Double powerpoint to each room (refer to Electrical Plans) 1 x Television and phone point (refer to
Mouldings Wet Area Shelving Robes Linen Pantry Electrical Safety Switches Smoke Detector(s) Internal Light Points External Lights Exhaust Fans Power Points	67mm x 18mm Primed MDF skirting and architraves Tiled Skirting 100mm to wet areas x 1 melamine shelf with chrome hanging rax 3 melamine shelves x 4 melamine shelves Safety switches (residual current devices) Direct wired smoke detectors LED downlights to home (as per plan) 1 x Rear flood light Exhaust fans to areas with no openable window 1 x Double powerpoint to each room (refer to Electrical Plans) 1 x Television and phone point (refer to

Insulation/6 Star

Toilet Suite	Dual flush cisterns with Vitreous China pa	
Toilet Roll	Toilet roll holders	
Basin	Wall mounted basin with mirror to powder room (plan specific)	
Bathroom and Ensuit	e	
Basin/Tapware	Vitreous china designer basins with chrome flick mixers	
Tiles	Floor to ceiling tiles with square set plaster cornice	
Mirror	Shaving cabinet as shown on plans	
Shower Base	Tiled shower base to all showers (refer to plans for size)	
Shower Screen	Framed pivot door screen to all showers	
Shower Outlet	Wall mounted shower on rail with chrome mixer	
Towel Holder	Double towel rail holder	
Handles	Designer pull handles (where applicable)	
Doors/Drawers Overhead Cupboards	Overhead cupboards above kitchen	
Benchtops Doors/Drawers	20mm edging to stone benchtops Laminate panels and doors	
	Overhead cupboards above kitchen including feature open shelf	
Sink	Stainless steel sink with chrome mixer	
Handles	Designer pull handles (where applicable)	
Appliances		
Appliances Oven	Bellissimo 600mm built-in oven	
	Bellissimo 600mm built-in oven Bellissimo 600mm gas cooktop	
Oven	Betteenine deeninin batte in even	
Oven Cooktop	Bellissimo 600mm gas cooktop	
Oven Cooktop Rangehood	Bellissimo 600mm gas cooktop Bellissimo undermount rangehood	

Kitchen	Ceramic wall tiles to above kitchen bench including behind feature shelving	
Shower	Ceramic wall tiles to shower walls	
Paint		
Ceiling	Premium 3 coat wall & 3 coat ceiling pain system	
Timberwork	High gloss enamel to all interior wood work and doors	
Cladding	2 coats to all exterior claddings	
External		
Driveway	Concrete driveway (as per plan)	
Landscaping	Full front landscaping with rear concrete area	
Fencing	Fixed fencing to side and roller shutter (as per developer requirements)	
Letterbox	Pre-formed letterbox	
Clothesline	Folding clothesline	
	(All external works to builders discretion	
Please note	Nostra Homes and Developments Pty Ltd standard specifications are subject to change without notice and we reserve the right to substitute any items with equivalent products at anytime. Please note that various items that may be displayed in our homes may not be included in our standard specifications.	
	Where no recycled water is available in an estate, purchasers will be provided with an all electric home with no gas appliances. This includes an electric heat pump, electric oven, electric ceramic cooktop and no provision for gas connection.	





Timber Laminate Flooring

Light Timberlook



Carpet

Light Grey (100% Polyester)



Stone Benchtops

Kitchen 20mm Edge - Light Grey



Kitchen Overhead Cabinetry

Light Timberlook



Kitchen Base Cabinetry

Light Grey




Walls Tiles

Kitchen, Bathroom, Ensuite (behind mirror only) & Laundry -White (Refer to plan for sizing)



Wet Area Floor & Wall Tiles

Medium Grey



Paint Colour

White



A light and soothing sanctuary.





Timber Laminate Flooring Dark Timberlook

Carpet Medium/Dark Grey

(100% Polyester)



Stone Benchtops

Kitchen 20mm Edge - White



Kitchen Overhead Cabinetry Dark Timberlook



Kitchen Base Cabinetry Light Grey



Wall Tiles

Kitchen, Bathroom, Ensuite (behind mirror only) & Laundry -White (Refer to plan for sizing)




Wet Area Floor & Wall Tiles Medium Grey



Paint Colour

White



Luxe.

A moody and dramatic space.

Luxe Colour Scheme

Upgrade Option (\$6,999 design option) Coastal Colour Scheme

Option 3. Coastal



Timber Laminate Flooring

Dark Timberlook



Carpet

Light Grey (100% Polyester)



Stone Benchtops

Kitchen 20mm Edge - White



Wet Area Floor & Wall Tiles

Medium Grey



Kitchen Base Cabinetry

Dark Grey



Kitchen Overhead Cabinetry

Light Grey



Kitchen Wall Tiles

White



Laundry

White Satin Finish



Paint Colour

White



Blinds

Blockout - White




Cabinetry Handles

Cabinetry Doors & Drawers (Includes Overhead Cabinetry)



A calming retreat.



Standard Fittings & Fixtures.



Standard Kitchen Tapware Inclusions

01	Sink Mixer	Chrome Gooseneck Mixer
02	Sink	Chrome Single Bowl Sink

Standard Bathroom, Ensuite, Powder-room Inclusions

03	Basin Mixer	Chrome Vessel Mixer
04	Basin	White wall mounted basin
05	Shower Outlet	Chrome Shower on Rail
06	Shower Mixer	Chrome Mixer
07	Shower Base	Tiled Shower Base
08	Toilet Suite	White Close Coupled Toilet Suite
09	Towel Rail	Chrome 600mm Double Towel Rail
10	Toilet Roll Holder	Chrome Toilet Roll Holder
11	Robe Hook Round Plate	Chrome (if applicable)

Standard Laundry Inclusions

12	Laundry Mixer	Chrome Mixer
13	Laundry Trough	Stainless Steel Freestanding

Standard Internal Inclusions

14	External Door Handle	Brushed Chrome
15	Internal Door Handle	Brushed Chrome
16	Robe/ Linen Handle	Brushed Chrome

Standard Appliance Inclusions

17	Rangehood	Tecknika Concealed Undermount Rangehood
18	Cooktop	Bellissimo 600mm Gas Cooktop
19	Oven	Bellissimo 600mm Built-in Oven
20	Dishwasher	Stainless Steel 600mm Underbench Dishwasher

Black Interior Upgrade Pack.



Standard Black Kitchen Tapware Inclusions

01 Sink Mixer Black Matte Gooseneck Mixer

Standard Black Bathroom, Ensuite, Powder-room Inclusions


02	Shower	Black Matte Vessel Mixer
03	Basin Mixer	Black Matte Mixer
04	Shower Outlet	Black Matte Shower on Rail
05	Framed Shower screen	Black Matte Framed Shower Screer
06	Toilet Roll Holder	Black Matte Toilet Roll Holder
07	Towel Rail	Black Matte 600mm Double
		Towal Dail

Standard Black Internal Inclusions

80	Internal Door Handle	Black Matte Handle
09	Robe Hook Round Plate	Black Matte (if applicable)
10	Robe/Linen Door Handle	Black Matte Knob
11	Bottle Triap	Black Matte 40mm
12	Dual Flush Plate & Buttons	Black Matte



Upgrade Options.



Upgrade Kitchen Tapware Options

01 Sink Mix	er	Chrome/Black Vezz Flexible Hose
02 Sink Mix	er	Matte Black Vezz Flexible Hose
03 Above m	ount Sink	Matte Black
04 Undermo	ount Sink	Chrome Single Bowl

Upgrade Bathroom, Ensuite, Powder-room Options

05	Flush Plate	Chrome
06	Concealed toilet sistern	White

Upgrade Appliance Options

07-09	Appliances	Matte Black Smeg Appliances

Upgrade Lighting

10	Kitchen	Downlight	White Roun



Step 2. Upgrades

#	Item	Price (inc. Gst)	
	KITCHEN/BATHROOM/PDR UPGRADES		
1	Provide 40mm edging stone to kitchen bench in lieu 20mm	\$920	0
2	Provide mirrored splashback to kitchen	\$2,600	0
3	Provide stainless steel undermount sink	\$1,220	0
4	Provide overhead cupboard to kitchen in lieu of open shelf	\$960	0
5	Provide overhead cupboard to fridge space with wine rack in lieu of open space	\$1,200	0
6	Provide black undermount sink	\$1,440	0
7	Provide Kitchen Mosaic tiled splashback	\$850	0
8	Provide semi inter-grated dishwasher in lieu of standard	\$990	0
9	Provide 900mm Bellissimo appliances in lieu of standard	\$1,920	0
10	Provide 600mm Smeg appliances \$3,500 Provide 900mm Smeg appliances \$4,900 Size:	\$	0
11	Provide electric induction cooktop in lieu of ceramic cooktop Note: If gas isn't available	\$740	0
12	Provide finger pull cabinetry and doors to kitchen	\$740	0
13	Provide privacy snib to powder/bathroom/ensuite door handles	\$390	0
14	Provide soap niche (400mm x 400mm) to bathroom or ensuite \$600 each Qty: Location:	\$	0
15	Provide floor to ceiling tiles to powder (three walls as per floor tiles with a white tile feature wall to toilet wall)	\$1,800	0
16	Provide semi frameless shower screens throughout	\$980	0
17	Provide concealed toilet cistern in lieu of close coupled suite	\$750	0
18	Provide capped water point to kitchen fridge space	\$490	0
19	Black Interior Pack	\$2,700	0
20	Kitchen Vezz flexible hose sink mixer Chrome or black	\$425	0
21	Provide additional ensuite & relocated linen	\$9,200	0
22	Black Smeg appliance package (includes dishwasher) Note: Item 8 must be selected	\$1,790	0
23	Coastal interior design scheme	\$6,999	0
	INTERNAL UPGRADES		
24	Provide sliding flush panel robe doors to bedrooms in lieu of standard hinged to all bedroom robes Bedroom 1 & 2 - \$900 Bedroom 1, 2 & 3 - \$1300	\$	0
25	Provide framed mirrored sliding robe doorsin lieu of standard hinged to all bedroom robes Bedroom 1 & 2 - \$1,600 Bedroom 1, 2 & 3 - \$2,400	\$	0
26	Provide mesh flydoor to rear sliding door \$590 each Qty:	\$	0
27	Provide KDHW timber staircase in lieu of standard (clear finish only) - floorplan specific	\$5,600	0
28	Provide laminate benchtop and cupboard to laundry	\$1,120	0
29	Provide tiles to living areas in lieu of timber laminate	\$1,800	0
30	Provide tiles/floorboards to living area in lieu of carpet (plan specific refer to plan)	\$950	0
31	Provide upgrade carpet (Dark Grey - 100% Nylon) with 10mm carpet underlay	\$3,470	0
32	Provide Belray suntube (500mm diameter) to bathroom/ensuite \$1520 each Qty: Location:	\$	0
33	Provide hinged door to master bedroom ensuite (plan specific) \$590 Qty: Location:	\$	0
34	Provide square set cornices to ground floor only	\$2,200	0

35	Provide square set cornices to first floor only	\$2,620	0
36	Provide blinds and flyscreens throughout	\$4,900	0
37	Provide blind to sliding door \$410 each Qty: Location:	\$	0
38	Provide banquet seating with grey upholstery to dining (plan specific)	\$3,300	0
39	Provide James Hardie sycon linea feature boards behind banquet seating in dining	\$990	0
	ELECTRICAL UPGRADES		
40	Provide split system to living area in lieu of heating wall panel	\$3,750	0
41	Provide alarm system (back to base system with 3 detectors)	\$1,480	0
42	Provide light/fan/heater combo in lieu of exhaust fan to bathroom and ensuite	\$480	0
43	Provide LED strip light to kitchen (under rangehood and shelving)	\$590	0
44	Provide electrical package to home including: 10 pack of additional double powerpoints to home (locations at as per GPO upgrade standard plan), TV point to master bedroom and second living (floorplan specific), 1 additional data point, 1 additional phone point (locations as per data upgrade standard plan)	\$1,420	0
45	Provide surface mounted feature lights above island bench (x2)	\$450	0
46	Provide Excel Life light switch range throughout dwelling in lieu of standard White or black	\$660	0
47	Provide ceiling fan with light in lieu of downlight to bedroom \$700 each Qty:	\$	0
48	Provide 2.5kW split system to bedroom in lieu of standard electric panel heating Note: the condensers to be located externally to the ground floor in builders preferred location \$2,800 each Qty:		0
49	Provide an upgrade to a multi head condenser in lieu of standard (condenser per split system): multi head unit for 2 split systems (1 upgraded unit required)	\$2,800	0
	multi head unit for 3 split sytems (2 upgraded units required)	\$3,800	0
	multi head unit for 4 split sytems (3 upgraded units required)	\$4,400	0
	TOTAL	\$	

Client Signature	Date
Client Signature	Date

1	Mode		
2	Luxe		STEP. ONE
3	Coastal (Upgrade)		
Total value of u	ipgrade selection	_	STEP. TWO
Sales Consultant		_	
Customer name		_	S
Property address		_	STEP. THREE
Customer signature		_	REE
Date		_	



Architectural designs, built with purpose.