

TOWNHOMES

PREMIUM COLOUR GUIDE

A seamless colour selection experience.

The Nostra Homes team and I are dedicated to deliver a premium level of service at every step of your Nostra Homes journey, enhancing and maximising your home building experience.



Anthony Caruana
Founder

Nostra Homes

The Nostra difference.

Delivering architecturally inspired design and craftsmanship.



Architecturally designed homes



Dedicated Customer Service Officer



12 Months RACV Home Assist

25

25 Year Structural Guarantee



Bespoke colour schemes

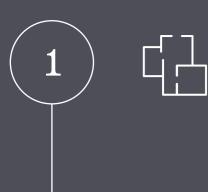


Trusted suppliers and construction method

t for living

NOTE All colours shown in this book are a guide only. Categories and colours are indicative and can be subject to change.

A seamless process.



Select design, colours and upgrades and pay your initial deposits

\$3,000 build deposit \$1,000 land deposit



Sign contracts and pay full deposits

Build contract: balance of 5% deposit Land contract: balance of 5% or 10% deposit (project specific)



Welcome to Nostra Homes

Nostra Homes Customer Care Manager will contact you and provide you with access to your personal 24/7 online portal, keeping you updated with your build progress at all times

Construction

Construction of your new build takes place, featuring quality inspections at each milestone

Completion & move in

25 Year Structural Guarantee RACV Home Assist FREE for 12 months



General	
Guarantee	25 year structural guarantee
Construction	Dwelling constructed independently
Commontions	
Connections	0 1 7
Taps	Garden Tap
Stormwater	Stormwater drains Sewer drains
Sewer Utilities	Electricity, gas and water connections
Fibre Optic	Fibre Optic provisions (does not include installation of Hub or final connections)
Costs	All connections exclude consumer connection fees and utility account opening fees
Foundations	
Site Costs	Fixed site costs (Includes rock and retaining walls) Note: Retaining walls are included for structural requirements only Any retaining wall requirements for landscaping are not included.
Slab	Engineered concrete slab
Framing	
Wall Frames	Stabilised pine or steel wall frames with lintels and beams
Ceiling	Engineered designed roof trusses
Ceilings	
Single Storey Double Storey	2700mm high ceilings 2590mm high ceilings to ground floor and 2400mm to upper levels
Plasterwork	Cove cornice to entire home
Windows	
Material	Aluminium windows
Locks	Keyed locks to all windows
Facade	
Facade	Facade as noted in approved architectural drawings
External Cladding	
Cladding	VBA compliant cladding
Poof Plumbing / Tiles	
Roof Plumbing/ Tiles	Congrete roof tiles Note: Contrib
Roof Pitch Materials	Concrete roof tiles. Note: Certain designs are zinc flat deck specific
	designs are zine that deck specific

Wrap	Sisalation wall wrap
External Walls	Wall batts to external walls
Ceiling Cavity	Insulation wool to ceiling cavity of living areas
Gas Hot Water System	Gas solar hot water unit (note: when an estate requires recycled water connection, a gas continuous flow hot water unit will be supplied
Garage	
Garage Door	Panel lift Garage door with 2 hand held and 1 wall mounted remote control
Staircase	
Stairs	MDF treads and risers with carpet (plan specific)
Doors/Furniture	
Entry	Solid core door with digital entrance lock
Internal	Flush panel doors with satin chrome passage handles and air cushioned door stops
Robes	Chrome knob to robe cupboards
Skirting/ Architraves Mouldings	67mm x 18mm Primed MDF skirting and
	architraves
Wet Area	Tiled Skirting 100mm to wet areas
Shelving	
Robes	x 1 melamine shelf with chrome hanging ra
Linen	x 3 melamine shelves
Pantry	x 4 melamine shelves
Electrical	
Safety Switches	Safety switches (residual current devices)
Smoke Detector(s)	Direct wired smoke detectors
Internal Light Points	LED downlights to home (as per plan)
External Lights	1 x Rear flood light
Exhaust Fans	Exhaust fans to areas with no openable window
Power Points	1 x Double powerpoint to each room (refer to Electrical Plans)
TV/Phone Point	1 x Television and phone point (refer to Electrical Plans)
Heating	
Heating Panels (Flat Roof)	Heating panels to all bedrooms and living
	Gas ducted heating with thermostat (number of points and unit size are floorplan specific) Note: Subject to gas availability.

Toilet Suite	Dual flush cisterns with Vitreous China par
Toilet Suite	·
	Toilet roll holders
Basin	Provide wall mounted basin with mirror to powder room (plan specific)
Bathroom and Ensu Cabinetry	ite Laminate cabinets
Benchtops	20mm edging to stone benchtops
Basin/Tapware	Vitreous china designer basins with chrome flick mixers
Bath	White acrylic bath with chrome outlet and tap set (floorplan specific)
Mirror	Polished edge mirrors (size is width of vanities)
Shower Base	Pre-formed shower base to all showers (refer to plans for size)
Shower Screen	Framed pivot door screen to all showers
Shower Outlet	Wall mounted shower on rail with chrome mixer
Towel Holder	Double towel rail holder
Handles	Designer pull handles (where applicable)
Benchtops	20mm edging to stone benchtops
Benchtops	20mm edging to stone benchtops Laminate panels and doors Overhead cupboards above kitchen
Benchtops Doors/Drawers Overhead Cupboards	20mm edging to stone benchtops Laminate panels and doors
Benchtops Doors/Drawers Overhead Cupboards Shelving	20mm edging to stone benchtops Laminate panels and doors Overhead cupboards above kitchen including feature open shelves Feature shelves above bench
Benchtops Doors/Drawers Overhead Cupboards	20mm edging to stone benchtops Laminate panels and doors Overhead cupboards above kitchen including feature open shelves Feature shelves above bench Stainless steel sink with chrome mixer
Benchtops Doors/Drawers Overhead Cupboards Shelving Sink	20mm edging to stone benchtops Laminate panels and doors Overhead cupboards above kitchen including feature open shelves Feature shelves above bench
Benchtops Doors/Drawers Overhead Cupboards Shelving Sink	20mm edging to stone benchtops Laminate panels and doors Overhead cupboards above kitchen including feature open shelves Feature shelves above bench Stainless steel sink with chrome mixer
Benchtops Doors/Drawers Overhead Cupboards Shelving Sink Handles	20mm edging to stone benchtops Laminate panels and doors Overhead cupboards above kitchen including feature open shelves Feature shelves above bench Stainless steel sink with chrome mixer
Benchtops Doors/Drawers Overhead Cupboards Shelving Sink Handles Appliances Oven Cooktop	20mm edging to stone benchtops Laminate panels and doors Overhead cupboards above kitchen including feature open shelves Feature shelves above bench Stainless steel sink with chrome mixer Designer pull handles (where applicable) Bellissimo 600mm built-in oven Bellissimo 600mm gas cooktop
Benchtops Doors/Drawers Overhead Cupboards Shelving Sink Handles Appliances Oven Cooktop Rangehood	20mm edging to stone benchtops Laminate panels and doors Overhead cupboards above kitchen including feature open shelves Feature shelves above bench Stainless steel sink with chrome mixer Designer pull handles (where applicable) Bellissimo 600mm built-in oven Bellissimo 600mm gas cooktop Bellissimo undermount rangehood
Benchtops Doors/Drawers Overhead Cupboards Shelving Sink Handles Appliances Oven Cooktop	20mm edging to stone benchtops Laminate panels and doors Overhead cupboards above kitchen including feature open shelves Feature shelves above bench Stainless steel sink with chrome mixer Designer pull handles (where applicable) Bellissimo 600mm built-in oven Bellissimo 600mm gas cooktop
Benchtops Doors/Drawers Overhead Cupboards Shelving Sink Handles Appliances Oven Cooktop Rangehood Dishwasher	20mm edging to stone benchtops Laminate panels and doors Overhead cupboards above kitchen including feature open shelves Feature shelves above bench Stainless steel sink with chrome mixer Designer pull handles (where applicable) Bellissimo 600mm built-in oven Bellissimo 600mm gas cooktop Bellissimo undermount rangehood
Benchtops Doors/Drawers Overhead Cupboards Shelving Sink Handles Appliances Oven Cooktop Rangehood	20mm edging to stone benchtops Laminate panels and doors Overhead cupboards above kitchen including feature open shelves Feature shelves above bench Stainless steel sink with chrome mixer Designer pull handles (where applicable) Bellissimo 600mm built-in oven Bellissimo 600mm gas cooktop Bellissimo undermount rangehood
Benchtops Doors/Drawers Overhead Cupboards Shelving Sink Handles Appliances Oven Cooktop Rangehood Dishwasher Laundry Cabinetry and	20mm edging to stone benchtops Laminate panels and doors Overhead cupboards above kitchen including feature open shelves Feature shelves above bench Stainless steel sink with chrome mixer Designer pull handles (where applicable) Bellissimo 600mm built-in oven Bellissimo 600mm gas cooktop Bellissimo undermount rangehood 600mm stainless steel dishwasher
Benchtops Doors/Drawers Overhead Cupboards Shelving Sink Handles Appliances Oven Cooktop Rangehood Dishwasher Laundry Cabinetry and Sink Flooring	20mm edging to stone benchtops Laminate panels and doors Overhead cupboards above kitchen including feature open shelves Feature shelves above bench Stainless steel sink with chrome mixer Designer pull handles (where applicable) Bellissimo 600mm built-in oven Bellissimo 600mm gas cooktop Bellissimo undermount rangehood 600mm stainless steel dishwasher Stainless steel tub with cabinet and chrome mixer
Benchtops Doors/Drawers Overhead Cupboards Shelving Sink Handles Appliances Oven Cooktop Rangehood Dishwasher Laundry Cabinetry and Sink	20mm edging to stone benchtops Laminate panels and doors Overhead cupboards above kitchen including feature open shelves Feature shelves above bench Stainless steel sink with chrome mixer Designer pull handles (where applicable) Bellissimo 600mm built-in oven Bellissimo 600mm gas cooktop Bellissimo undermount rangehood 600mm stainless steel dishwasher

Carpet to remainder (refer to standard plans)

Carpet

Kitchen	Ceramic wall tiles to above kitchen bench including behind feature shelving
Shower	Ceramic wall tiles to shower walls
Bath	Ceramic wall tiles bath edge to floor and above bathtub
Paint	
Ceiling	Premium 2 coat wall & 2 coat ceiling pain system
Timberwork	High gloss enamel to all interior wood work and doors
Cladding	2 coats to all exterior claddings
External	
Driveway	Concrete driveway (as per plan)
Landscaping	Full front and rear landscaping with plants, pebbles and mulch
Fencing	Fixed fencing to all boundaries to developers requirements (refer to plans)
Letterbox	Pre-formed letterbox
Clothesline	Folding clothesline
	(All external works to builders discretio
Please note	Nostra Homes and Developments Pty Ltd standard specifications are subject to change without notice and we reserve the right to substitute any items with equivalent products at anytime. Please note that various items that may be displayed in our homes may not be included in our standard specifications.
	Where no recycled water is available in an estate, purchasers will be provided with an all electric home with no gas appliances. This includes an electric heat pump, electric oven, electric ceramic cooktop and no provision for gas connection.



Internal Inclusions

Mode Colour Scheme

Option 1. Mode



Timber Laminate Flooring
Light Timberlook



Carpet
Light Grey (100% Polyester)



Stone Benchtops

Kitchen, Bathroom, Ensuite
20mm Edge - Light Grey



Kitchen Overhead Cabinetry
Light Timberlook



Kitchen Base Cabinetry
Light Grey



Bathroom & Ensuite Base
Cabinetry
Light Timberlook



Walls Tiles

Kitchen, Bathroom, Ensuite,
Laundry - White (Refer to plan
for sizing)



Wet Area Floor & Wall Tiles


Medium Grey



Paint Colour White



Bath Hob Medium Grey



Mode.







Internal Inclusions

Luxe Colour Scheme

Option 2. Luxe



Timber Laminate Flooring

Dark Timberlook



Carpet

Medium/Dark Grey (100% Polyester)



Stone Benchtops

Kitchen, Bathroom, Ensuite 20mm Edge - White



Kitchen Overhead Cabinetry

Dark Timberlook

Kitchen Base Cabinetry

Light Grey



Bathroom & Ensuite Base Cabinetry

Dark Timberlook



Wall Tiles

Kitchen, Bathroom, Ensuite, Laundry - White (Refer to plan for sizing)



Wet Area Floor & Wall Tiles

Medium Grey



Paint Colour

White




Bath Hob

Medium Grey

Luxe.

A moody and dramatic space.







Upgrade Option (\$6,999 design option)

Option 3. Coastal



Timber Laminate Flooring

Dark Timberlook



Carpet

Light Grey (100% Polyester)



Stone Benchtops

Kitchen, Bathroom, Ensuite 20mm Edge - White




Wet Area Floor & Wall Tiles

Medium Grey



Kitchen, Bathroom, Ensuite & Laundry Base Cabinetry

Dark Grey



Kitchen Overhead Cabinetry

Light Grey



Kitchen Wall Tiles

White



Laundry

White Satin Finish



Paint Colour

White



Blinds

Blockout - White




Cabinetry Handles

Cabinetry Doors & Drawers (Includes Overhead Cabinetry)



A calming retreat.





Oversized floor tiles

Standard Fittings & Fixtures.

01 02 03 04 06 09 07 08 10 12 13



Standard Kitchen Tapware Inclusions

01 Sink Mixer Chrome Gooseneck Mix

O2 Sink Chrome Double Bowl Sink with Side Drainer

Standard Bathroom, Ensuite, Powder-room Inclusions

03	Basin Mixer	Chrome Vessel Mixer
04	Basin	White Round Above Counter basin (400mm)
05	Shower Outlet	Chrome Shower on Rail
06	Shower and Bath Mixer	Chrome Mixer
07	Bath Outlet	Chrome Wall Bath Outlet
08	Bath	White Acrylic Tub (1525mm)
09	Shower Base	Preformed Shower Base
10	Vanity (Powder)	White Wall Basin
11	Toilet Suite	White Close Coupled Toilet Suite
12	Towel Rail	Chrome 600mm Double Towel Rail
13	Toilet Roll Holder	Chrome Toilet Roll Holder
14	Robe Hook Round Plate	Chrome (if applicable)

Standard Laundry Inclusions

15	Lauriury Mixer	Chilothe wixer
16	Laundry Trough	Stainless Steel Freestanding

Standard Internal Inclusions

17	Digital Entrance Lock	Black
18	Internal Door Handle	Brushed Chrome
19	Robe/ Linen Handle	Brushed Chrome

Standard Appliance Inclusions

21	Rangehood	Tecknika Concealed Undermount Rangehood
21	Cooktop	Bellissimo 600mm Gas Cooktop
22	Oven	Bellissimo 600mm Built-in Oven
23	Dishwasher	Stainless Steel 600mm Underbench Dishwasher

Black Interior Upgrade Pack.

Standard Black Kitchen Tapware Inclusions

01 Sink Mixer Black Matte Gooseneck Mixer

Standard Black Bathroom, Ensuite, Powder-room Inclusions


02	Shower and Bath Mixer	Black Matte Vessel Mixer
03	Basin Mixer	Black Matte Mixer
04	Bath Outlet	Black Matte Wall Bath Outlet
05	Shower Outlet	Black Matte Shower on Rail
06	Framed Shower screen	Black Matte Framed Shower Scree
07	Toilet Roll Holder	Black Matte Toilet Roll Holder
08	Towel Rail	Black Matte 600mm Double
		Towol Pail

Standard Black Internal Inclusions

Internal Door Handle	Black Matte Handle
Robe Hook Round Plate	Black Matte (if applicable)
Poho/Linon Door Handle	Plack Matte Knob



Upgrade Options.



Upgrade Kitchen Tapware Options

01	Sink Mixer	Chrome/Black Vezz Flexible Hose
02	Sink Mixer	Matte Black Vezz Flexible Hose
03	Undermount Sink	Matte Black Double Bowl
04	Undermount Sink	Chrome Double Bowl

Upgrade Bathroom, Ensuite, Powder-room Options

05	Mirror	Pill shaped LED mirror
06	Cabinetry	Pill shaped Shaving Cabinet
07	Vanity (Powder)	White Wall Basin

Upgrade Appliance Options

08-10	Appliances	Matte Black Smeg Appliances

Upgrade Lighting

11	Kitchen Pe	endent	Upor	
----	------------	--------	------	--



Step 2. Upgrades

#	Item	Price (inc. Gst)	
	KITCHEN/BATHROOM/PDR UPGRADES		
1	Provide 40mm edging stone to kitchen bench in lieu 20mm	\$920	0
2	Provide 40mm edging stone to bathroom and ensuite in lieu 20mm	\$620	0
3	Provide mirrored splashback to kitchen	\$1,940	0
4	Provide overhead cupboard to kitchen in lieu of open shelf	\$960	0
5	Provide overhead cupboard to fridge space with wine rack in lieu of open space	\$1,200	0
6	Provide stainless steel undermount sink	\$1,220	0
7	Provide black undermount sink	\$1,440	0
8	Provide Kitchen Mosaic tiled splashback	\$850	0
9	Provide 900mm Bellissimo appliances in lieu of standard	\$1,920	0
10	Provide 600mm Smeg appliances \$3,500 Provide 900mm Smeg appliances \$4,900 Size:	\$	0
11	Provide electric induction cooktop in lieu of ceramic cooktop Note: If gas isn't available	\$740	0
12	Provide finger pull cabinetry and doors to kitchen and bathroom/ ensuite	\$740	0
13	Provide privacy snib to powder/bathroom/ensuite door handles	\$390	0
14	Provide soap niche (400mm x 400mm) to bathroom or ensuite \$600 each Qty: Location:	\$	0
15	Provide floor to ceiling tiles to bathroom (three walls as per floor tiles with a white tile feature wall to rear/mirror location - refer to bathroom upgrade image)	\$2,600	0
16	Provide floor to ceiling tiles to powder (three walls as per floor tiles with a white tile feature wall to toilet wall)	\$1,800	0
17	Provide floor to ceiling tiles to ensuite (three walls as per floor tiles with a white tile feature wall to rear/mirror location - refer to bathroom upgrade image)	\$2,600	0
18	Provide tiled shower bases to all showers	\$1,900	0
19	Provide semi frameless shower screens throughout	\$980	0
20	Provide freestanding bathtub to bathroom in lieu of standard	\$2,400	0
21	Provide capped water point to kitchen fridge space	\$490	0
22	Black Interior Pack	\$2,700	0
23	Kitchen Vezz flexible hose sink mixer Chrome or black	\$425	0
24	LED pill shaped mirror with full tiling on wall of mirror only \$1,950 each Qty: Location:	\$	0
25	Pill shaped shaving cabinet with 1 row of tiles \$840 each Qty: Location:	\$	0
26	Black Smeg appliance package (includes dishwasher) Note: Item 8 must be selected	\$1,790	0
27	Coastal interior design scheme	\$6,999	0
	INTERNAL UPGRADES		
28	Provide sliding flush panel robe doors to bedrooms in lieu of standard hinged to all bedroom robes Bedroom 2 & 3 - \$900 Bedroom 2, 3 & 4 - \$1300	\$	0
29	Provide framed mirrored sliding robe doorsin lieu of standard hinged to all bedroom robes Bedroom 2 & 3 - \$1,600 Bedroom 2, 3 & 4 - \$2,400	\$	0
30	Provide mesh flydoor to rear sliding door \$590 each Qty:	\$	0
31	Provide KDHW timber staircase in lieu of standard (clear finish only) - floorplan specific	\$5,600	0
32	Provide laminate benchtop and cupboard to laundry	\$1,120	0
33	Provide tiles to living areas in lieu of timber laminate	\$1,800	0
34	Provide tiles/floorboards to living area in lieu of carpet (plan specific refer to plan)	\$950	0
35	Provide upgrade carpet (Dark Grey - 100% Nylon) with 10mm carpet underlay	\$3,470	0
36	Provide Belray suntube (500mm diameter) to bathroom/ensuite \$1520 each Qty: Location:	\$	0
37	Provide hinged door to master bedroom robe or ensuite (plan specific) \$590 Qty: Location:	\$	0
38	Provide square set cornices to ground floor only	\$2,200	0

	TOTAL	\$	
54	Provide evaporative cooling to home (Applicable to pitched roof designs only Size, No. of points and outlets floorplan specific - to first floor of double storeys only)	\$5,600	0
	multi head unit for 5 split sytems (includes unit upgrade due to number of split systems - 4 upgraded units required)	\$6,700	0
	multi head unit for 4 split sytems (3 upgraded units required)	\$4,400	0
	multi head unit for 3 split sytems (2 upgraded units required)	\$3,800	0
3	Provide an upgrade to a multi head condenser in lieu of standard (condenser per split system): multi head unit for 2 split sytems (1 upgraded unit required)	\$2,800	0
2	Provide 2.5kW split system to bedroom in lieu of standard electric panel heating Note: the condensers to be located externally to the ground floor in builders preferred location \$2,800 each Qty:		0
	Provide ceiling fan with light in lieu of downlight to bedroom \$700 each Qty:	\$	0
О	Provide Excel Life light switch range throughout dwelling in lieu of standard White or black	\$660	0
9	Provide feature pendent to kitchen (UPOR 3)	\$450	0
8	Provide electrical package to home including: 10 pack of additional double powerpoints to home (locations at as per GPO upgrade standard plan), TV point to master bedroom and second living (floorplan specific), 1 additional data point, 1 additional phone point (locations as per data upgrade standard plan)	\$1,420	0
7	Provide LED strip light to kitchen (under rangehood and shelving)	\$590	0
6	Provide light/fan/heater combo in lieu of exhaust fan to bathroom and ensuite	\$480	0
5	Provide alarm system (back to base system with 3 detectors)	\$1,480	0
4	Provide split system to living area	\$3,750	0
3	Provide a 32amp circuit to garage for future electric car charging point installation (Includes 3 Phase power upgrade and 8mm core cable)	\$2,700	0
	ELECTRICAL UPGRADES		
2	Provide manual roller door to rear of garage (floorplan specific)	\$3,400	0
1	Provide blind to sliding door \$410 each Qty: Location:	\$	0
0	Provide blinds and flyscreens throughout	\$4,900	0

Date

Date

Client Signature

Client Signature

1	Mode			
2	Luxe			STEP. ONE
3	Coastal (Upgrade)	0		
Total value of u	ipgrade selection		_	STEP. TWO
Sales Consultant			_	
Customer name			_	S
Property address				STEP. THREE
Customer signature				REE
Date			_	



Architectural designs, built with purpose.